

Lattice Option for Garden in a Box - 8 Foot Side Assembly Manual

Revision #2.0 September 14, 2021

Thank you for purchasing an 8ft Lattice Option for your Garden In A Box. Please take the time to identify all the parts prior to assembly.

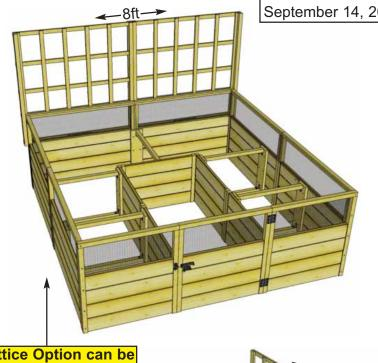
Safety Points and Other Considerations

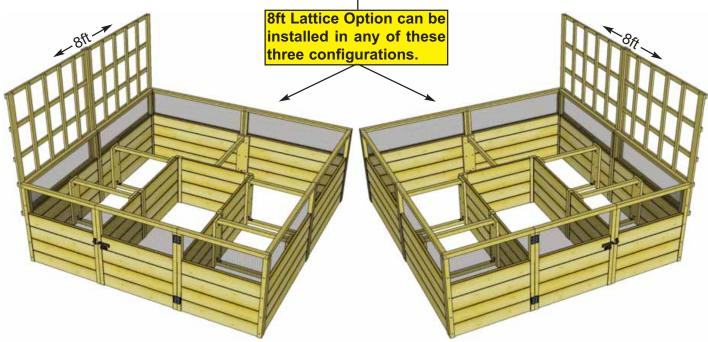
Please follow this instruction manual when assembling your Lattice Option and retain the manual for future maintenance purposes.

Please use Safety Eyewear and Gloves while Assembling. Be sure to read and follow all operating instructions for any tools used during assembly.

Remember - NO SAW CUTTING IS REQUIRED!

Estimated Assembly Time for the Lattice Option = 1 Hour.

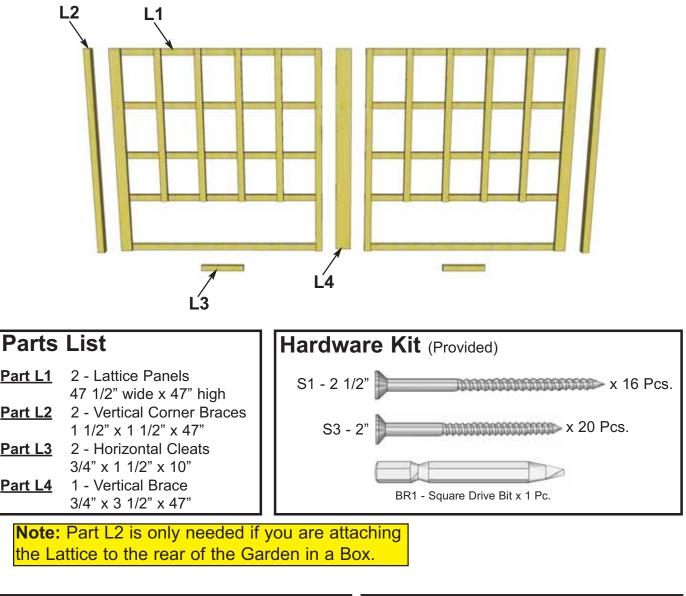




In the event of a missing or broken piece, simply call the Outdoor Living Today Customer Support Line @ 1-888-658-1658 within 30 days of the delivery of your purchase. It is our commitment to you to courier replacement parts, free of charge, within 10 business days of this notification. Replacement parts will not be provided free of charge after the 30 day grace period.

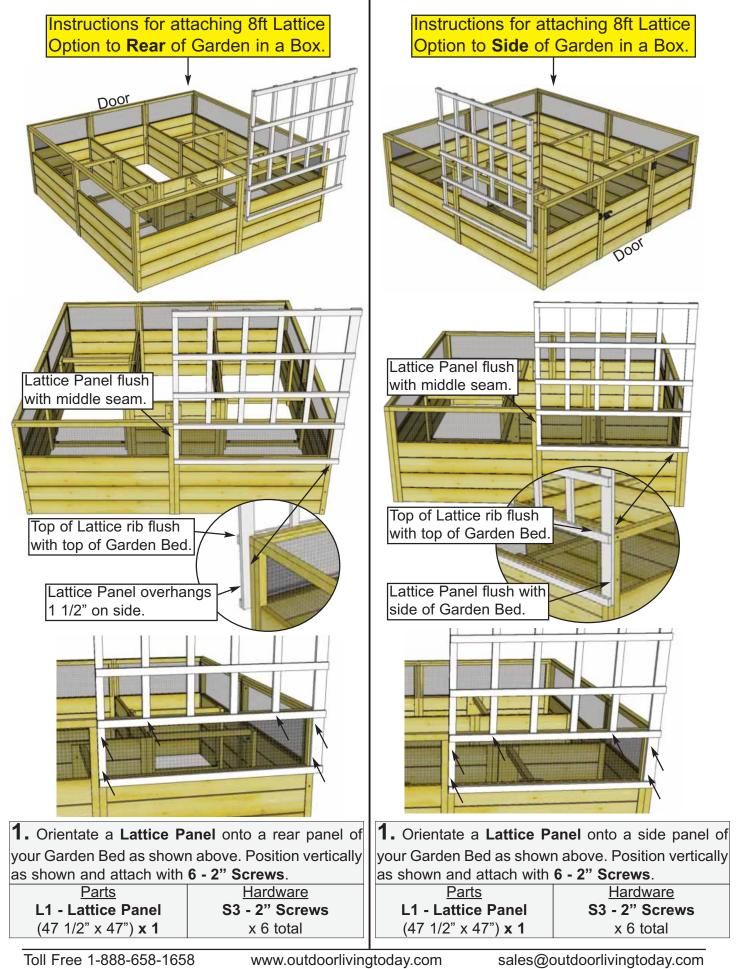
Outdoor Living Today

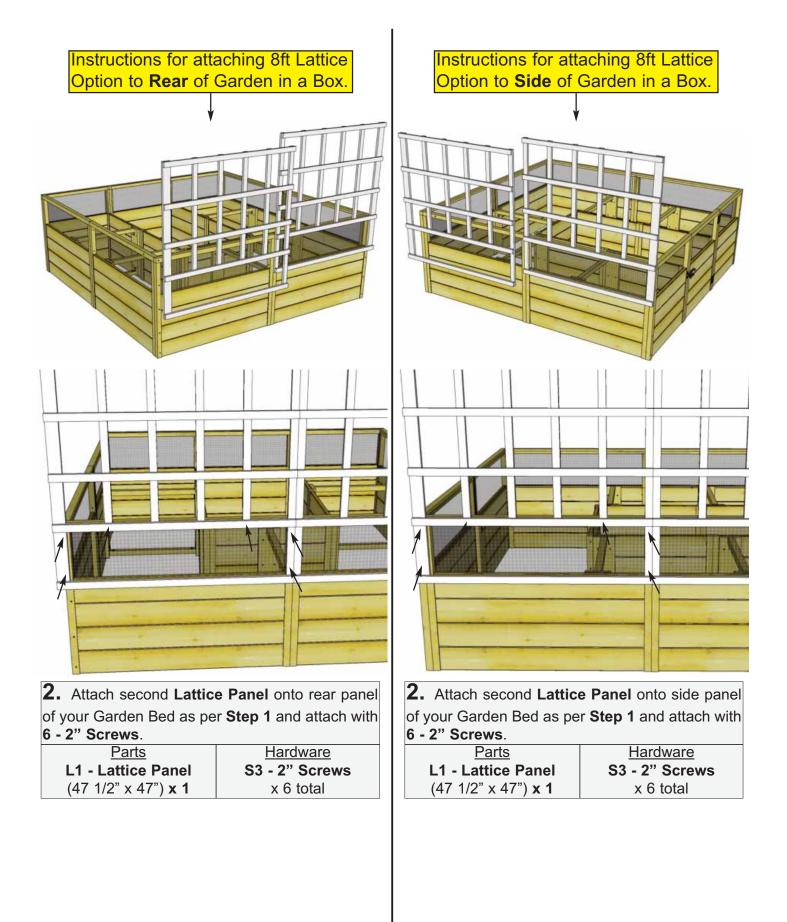
Exploded View & Parts List for 8ft Lattice Option



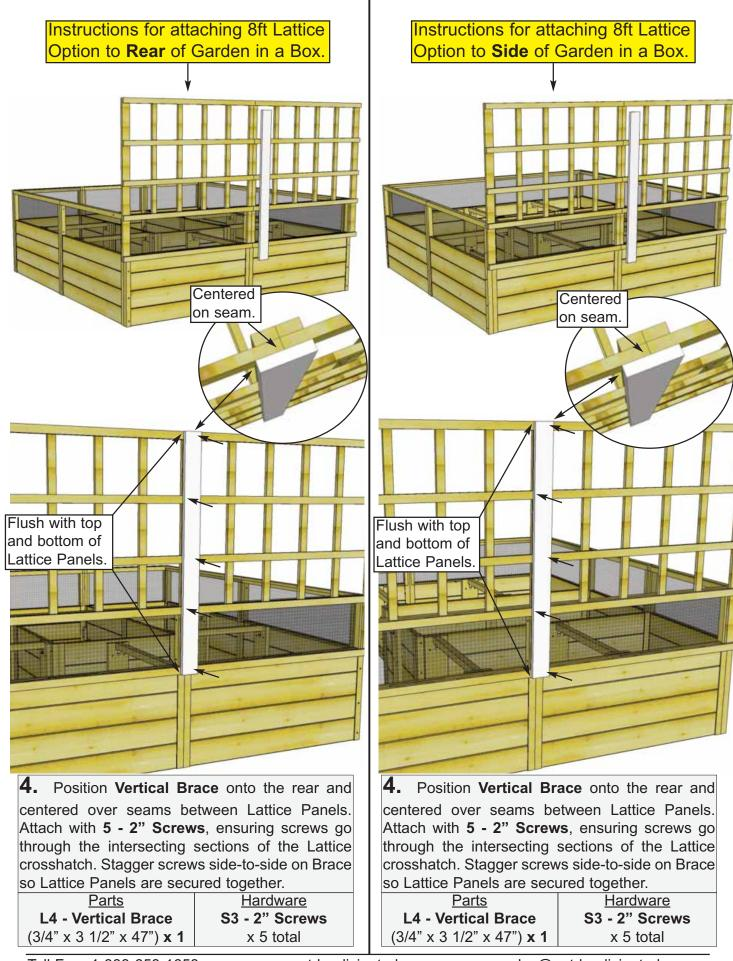


Note: If you have an 8'x12' Garden in a Box or 8'x16' Garden in a Box then the 8ft Lattice Option can only be installed onto the rear of the Garden.





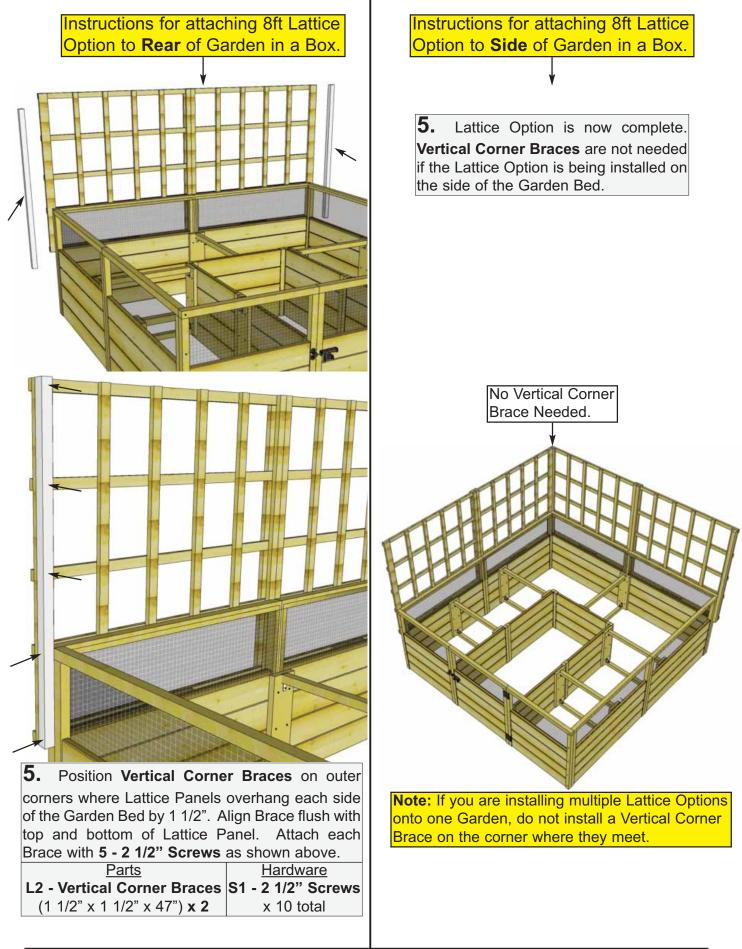
<text></text>	<text></text>
View from below	View from below
 Fit a Horizontal Cleat between each Lattice Panel and Garden Bed panel, centered just below the screen. Attach with 2 - 2 1/2" Screws per Cleat. Parts Hardware S1 - 2 1/2" Screws x 4 total 	3. Fit a Horizontal Cleat between each Lattice Panel and Garden Bed panel, centered just below the screen. Attach with 2 - 2 1/2" Screws per Cleat.PartsHardwareL3 - Horizontal Cleats (3/4" x 1 1/2" x 10") x 2S1 - 2 1/2" Screws x 4 total
Toll Free 1-888-658-1658 www.outdoorlivingtoday.com sales@outdoorlivingtoday.com Page 5	



Toll Free 1-888-658-1658

www.outdoorlivingtoday.com

sales@outdoorlivingtoday.com





Congratulations on assembling your 8ft Lattice Option for your Garden In A Box!

We hope your experience constructing your **8ft Lattice Option** for your Garden In A Box has been both positive and rewarding.

We value your feedback and would like to hear back from you on how well we are doing in the following areas:

- **1. Customer Service**
- 2. On Time Shipping
- 3. Motor Freight Delivery
- 4. Quality of Materials
- 5. Assembly Manual
- 6. Overall Satisfaction.

C

The materials contained in this Assembly Manual may be downloaded or copied provided that ALL copies retain the copyright and any other proprietary notices contained on the materials. No material may be modified, edited or taken out of context such that its use creates a false or misleading statement or impression as to the positions, statements or actions.

Please call, write or email us at:

Outdoor Living TodayCanadian AddressUnited9393 287th StreetP.O. EMaple Ridge, British ColumbiaSumaCanadaV2W 1L1USA

Ioday United States Address P.O. Box 96 Sumas, Washington USA 98295

L

Toll Line: 1.888.658.1658

Fax: 1.604.462.5333

L