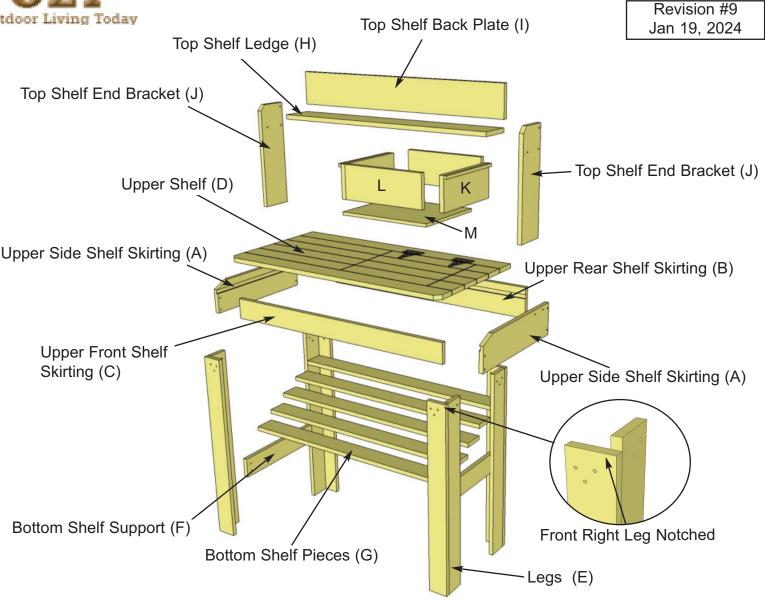


Potting Bench Assembly Manual Outdoor Living Today



Potting Bench Parts and Hardware List

- A. Upper Side Shelf Skirting 2 pcs (5 1/2" x 20 3/4")
- B- Upper Rear Shelf Skirting 1 pcs (5 1/2" x 42")
- C- Upper Front Shelf Skirting 1 pcs (3 1/2" x 42")
- D Upper Shelf 1 pc (21 1/4" x 42 1/2")
- E Legs 4 pcs (3 1/2" x 34") 1 Front Leg Notched
- F Bottom Shelf Support 2 pcs (3 1/2" x 17 3/4")
- G Bottom 3/4" x 3 1/2" x 40 1/2" Shelf Pieces 5 pcs
- H Top Shelf Ledge 1 pc (4 3/4" x 40 1/2")
- I Top Shelf Back Plate 1pc (5 1/2" x 40 1/2")

- J Top Shelf End Bracket 2 pcs (5 1/2" x 18")
- K Side Sink Framing with ledge 2 pcs (5 1/2" x 13")
- L Front & Rear Sink Framing 2 pcs (5 1/2" x 14 1/2")
- M Plywood Sink Bottom 1 pc (13" x 16")

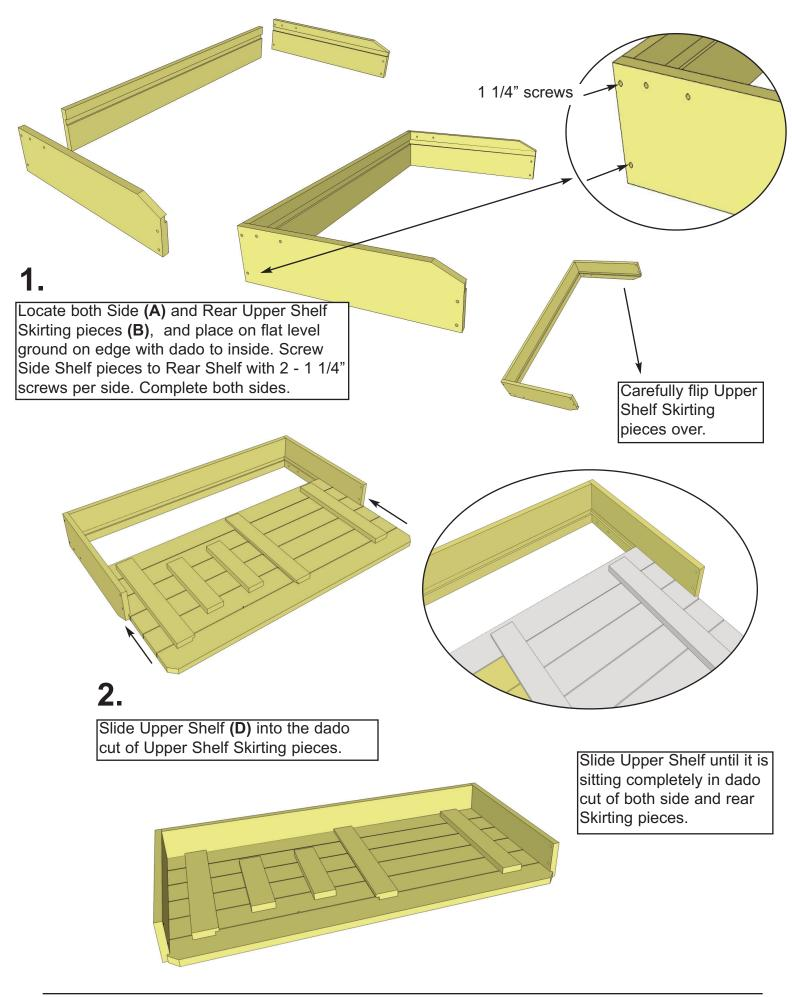
Hardware

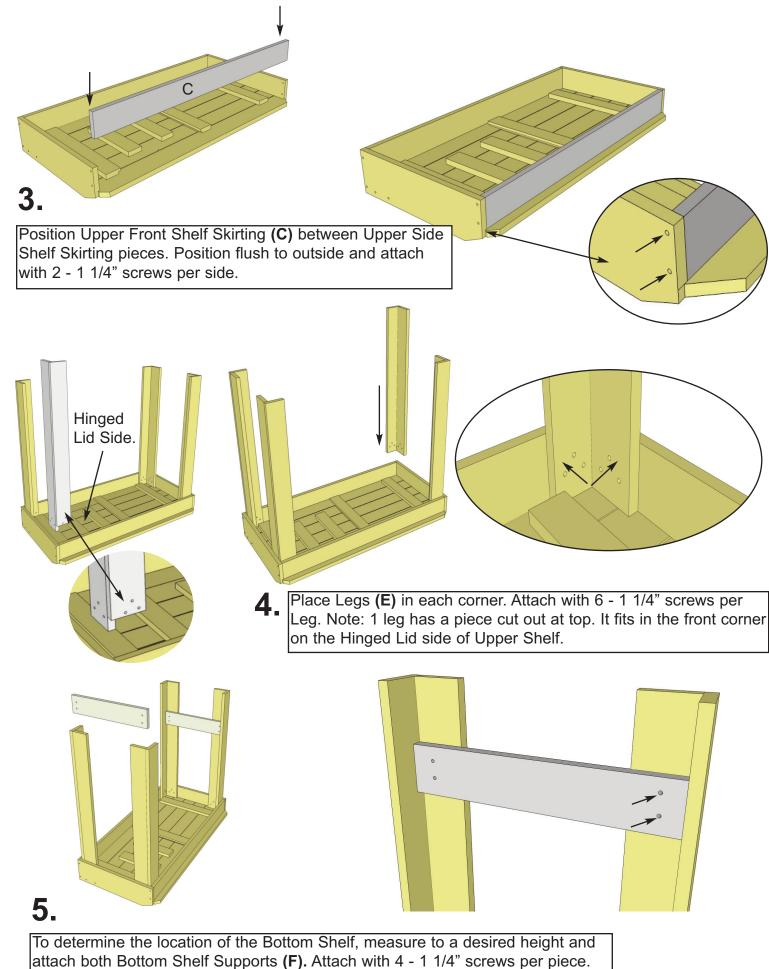
1 1/4" Finishing Nails, 1 1/4" Screws, Square Bit

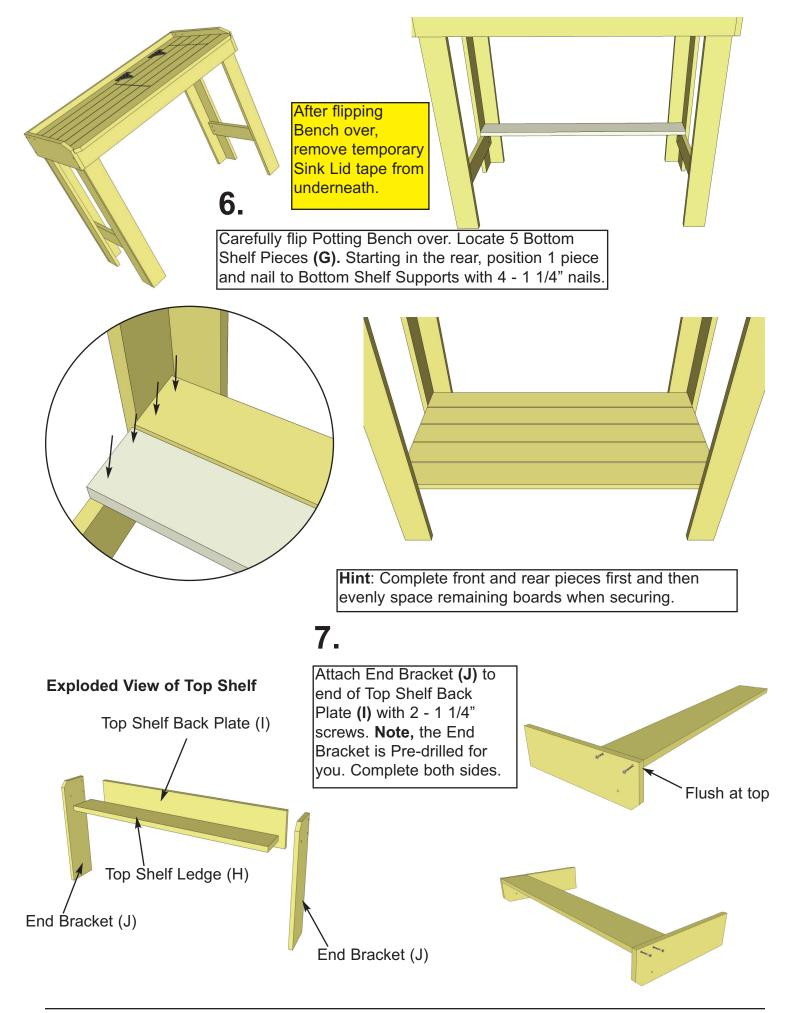
Tools Required

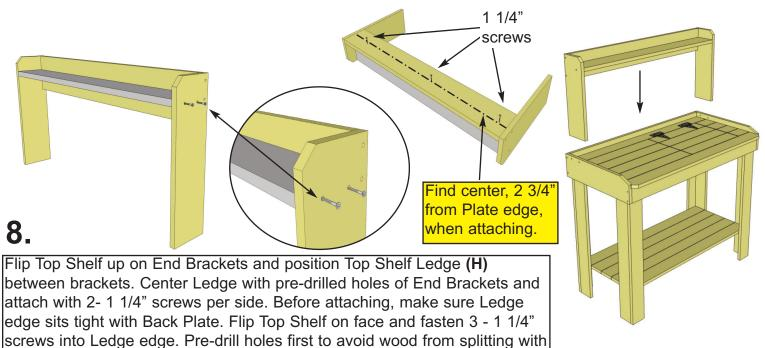
Screw Gun, Level, Hammer, 1/16" Drill Bit

In the event of a missing or broken piece, simply call the Outdoor Living Today Customer Support Line @ 1-888-658-1658 within 30 days of the delivery of your purchase. It is our commitment to you to courier replacement parts, free of charge, within 10 business days of this notification. Replacement parts will not be provided free of charge after the 30 day grace period.



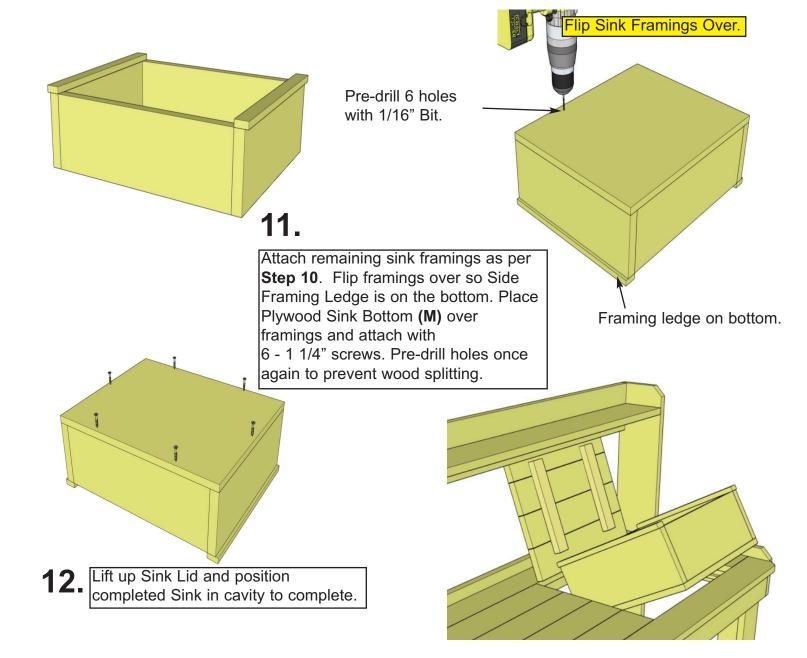


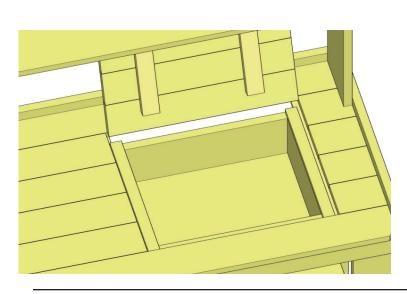


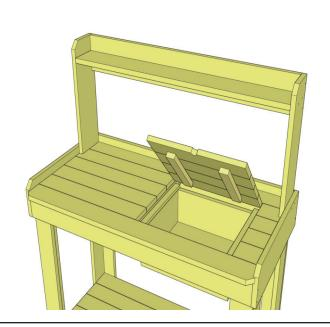


1/16" drill bit. Lift up completed Top Shelf and place on Upper Shelf. 9. Attach completed Top Shelf and Side Skirting together with 2 - 1 1/4" screws per side. Place screws in pre-drilled holes of Side Skirting. Complete both sides. Pre-drill with 1/16" Bit. 10.

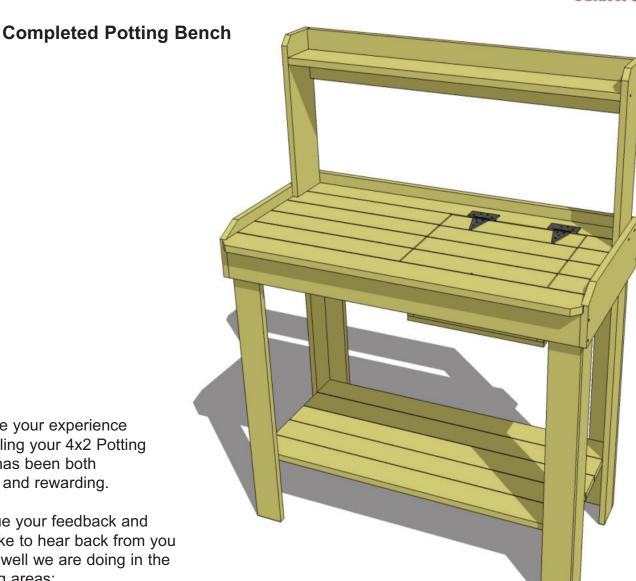
Position Side Sink Frame with Ledge **(K)** and Front or Rear Sink Frame **(L)** together and attach with 4 - 1 1/4" screws. Make sure framings are flush with each other. **Note**, Pre-drill Part K & L to prevent wood from splitting with 1/16" drill bit.











We hope your experience assembling your 4x2 Potting Bench has been both positive and rewarding.

We value your feedback and would like to hear back from you on how well we are doing in the following areas:

- 1. Customer Service
- 2. On Time Shipping
- 3. Motor Freight Delivery
- 4. Quality of Materials
- 5. Assembly Manual
- 6. Overall Satisfaction.



Outdoor Living Today

Canadian Address 9393 287th Street Maple Ridge, British Columbia Canada V2W 1L1

United States Address P.O. Box 96 Sumas, Washington USA 98295



The materials contained in this Assembly Manual may be downloaded or copied provided that ALL copies retain the copyright and any other proprietary notices contained on the materials. No material may be modified, edited or taken out of context such that its use creates a false or misleading statement or impression as to the positions, statements or actions.

Toll Line: 1.888.658.1658 Fax: 1.604.462.5333 sales@outdoorlivingtoday.com

Page 7